## ބާބު 1.1 : ދުއިވަސްވަން ތަންކަން ދުވަހުން ދުވަހަށް ވަރުން، 2020

## Table 1.1 : SUNSHINE AND RAINFALL BY MONTH, 2020

| Locality | DURATION OF SUNSHINE (in hours) ތަންކަން ދުވަހުން ( ގަންटާ ) | | | RAINFALL (in mm) ދުއިވަސްވަން ، ، ، | | | | | |
|---|---|---|---|---|---|---|---|---|---|
| | Male' ދ.ކ | S.Gan އ. ގ | HDh.Hanimaadhoo ހ. ހ.ހ | Male' ދ.ކ | HDh.Hanimaadhoo ، ، ، | L.Kadhdhoo ، ، ، | GDh.Kaadedhdhoo ، ، ، | S.Gan ، ، ، | ތަން |
| **Total** | **2,732.0** | **2,731.5** | **2,674.5** | **1,826.3** | **2,121.9** | **1,914.4** | **2,104.0** | **2,115.7** | **ދ.ވ.ބ** |
| Jan | 268.1 | 186.1 | 274.7 | 40.2 | 21.8 | 18.0 | 258.0 | 274.3 | ،ންބަރެއް |
| Feb | 255.9 | 243.0 | 266.4 | 15.2 | 4.9 | 123.4 | 53.8 | 167.7 | ،ފެব்ރުއަރީ |
| Mar | 294.2 | 291.3 | 295.0 | 28.8 | 35.7 | 8.4 | 58.5 | 8.4 | ،މާچ் |
| Apr | 253.9 | 222.7 | 259.2 | 175.0 | 138.7 | 240.3 | 88.9 | 206.7 | ،އެپްރިލ் |
| May | 213.6 | 179.6 | 187.5 | 249.4 | 419.0 | 296.4 | 473.5 | 605.4 | ،މެ |
| Jun | 213.6 | 228.3 | 188.2 | 97.6 | 217.3 | 92.7 | 181.9 | 156.3 | ،ޜޫން |
| Jul | 147.0 | 190.4 | 111.0 | 305.0 | 426.1 | 175.2 | 97.6 | 144.3 | ،ޜުލައި |
| Aug | 245.0 | 232.4 | 227.1 | 125.4 | 233.2 | 113.7 | 231.1 | 71.8 | ،އޮގަސްޓ |
| Sep | 192.9 | 228.1 | 159.3 | 132.0 | 295.0 | 262.0 | 138.3 | 70.9 | ،ސެप्ટેम्બર |
| Oct | 213.7 | 247.2 | 284.6 | 215.2 | 26.4 | 240.9 | 118.3 | 125.3 | ،އޮક્ટોબર |
| Nov | 218.8 | 183.2 | 213.9 | 224.2 | 212.4 | 201.2 | 319.5 | 229.0 | ،ނަવેમ્બર |
| Dec | 215.3 | 299.2 | 207.6 | 218.3 | 91.4 | 142.2 | 84.6 | 55.6 | ،ડિસેમ્બર |
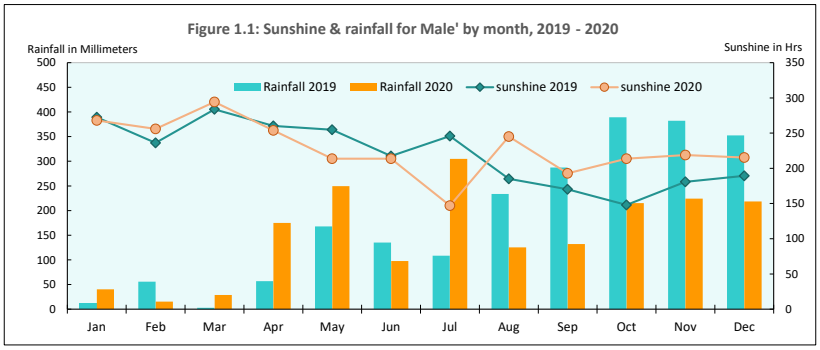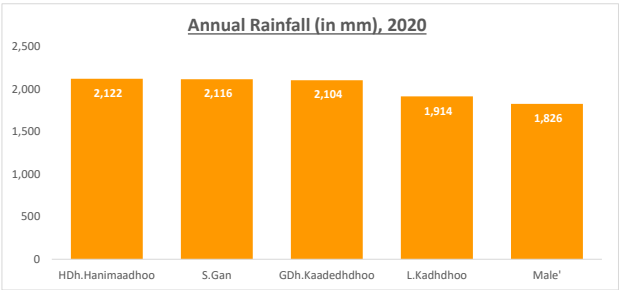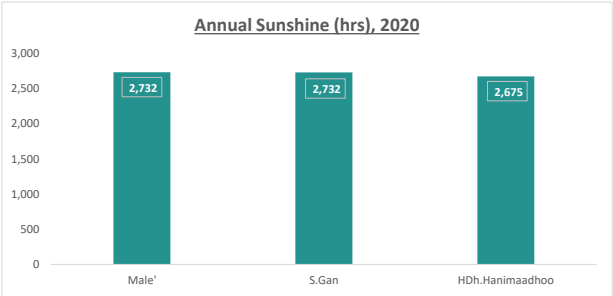
*Source: Maldives Meteorological Service* ،ދ.ވ.ބ: ،ކ.ބ.ބ ،ވ.ބ.ބ.ބ.ބ.ބ ،ބ.ބ.ބ.ބ.ބ.ބ.ބ.ބ.ބ.ބ.ބ.ب